

First Floor Flat Enclosed Rear Garden

Jenkinson Estates are pleased to be able to bring to the marketplace this purpose built, ground first flat located close to Deal Town Centre. The property accessed via a communal hallway and staircase, the property offers an entrance hall which leads through to a living room that overlooks Ark Lane and Princes Street. The property continues through to the kitchen which overlooks the rear elevation and also access through to an inner hall with doors leading to a double bedroom and bathroom, which has a four piece suite. The property is double glazed and offers a gas fired central heating system. The property also offers a garden area which is allocated at the rear of the building and there is the added bonus of an allocated parking space for one car. All viewings are strictly through the appointed Sole Agents

As of 04/2023:

Council Tax Band - A

Jenkinson Estates.

Share of Freehold

125 Year Lease from 2005

£450.00p/a Maintenance

Offering One Bedroom Ideal Investment

Allocated Parking
No Onward Chain








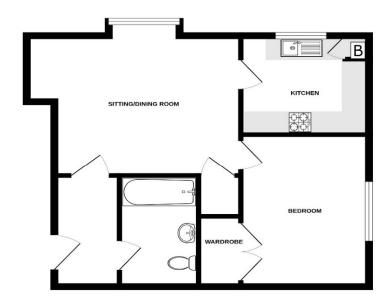








FIRST FLOOR

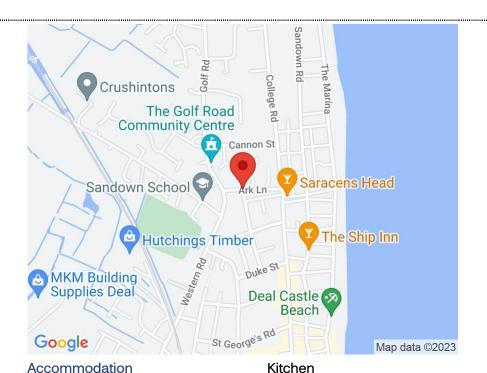


Whilst very attempt has been made to ensure the accuracy of the foogular contained here, measurement of doors, variables, rooms and any other items are approximate and on responsibility is taken to any entrained or min-statement. This plan is for illustrative purposes only and should be used as such by any prospective purchaser. The services, systems and applications shown have not been tested and no guarant as the prospective purchaser. The services, systems and applications shown have not been tested and no guarant as

Jenkinson Estates 4 West Street, Deal, Kent, CT14 6AE

01304 373 984 info@jenkinsonestates.co.uk www.jenkinsonestates.co.uk

Important Notice - These particulars have been prepared in good faith and they are not intended to constitute part of an offer or contract. We have not performed a structural survey on this property and the services, appliances and specific fittings have not been tested. All photographs, measurements, floor plans and distances referred to are given as a guide and should not be relied upon.



Entrance Via

First Floor

Hallway

Communal Hallway

Living / Dining Room

15'1" x 13'11" (4.60m x 4.24m)

10'11" x 8'1" (3.33m x 2.46m)

12'10" x 8'1" (3.91m x 2.46m)

7'1" x 5'1" (2.16m x 1.55m)

Residents Parking

Bedroom

Bathroom