

Modern Semi Detached Home Front and Rear Gardens

Jenkinson Estates are pleased to bring to the market this modern semi detached home sitting in the popular development of Summer Meadow, Deal. This stylish property was constructed by "Austin Smith", a local and respected company, renowned for their contemporary and stylish approach to modern living. The property offers a kitchen / dining room, a spacious sitting room with large patio doors, opening to the rear garden. The ground floor is completed with a ground floor W.C. The first floor continues with two double bedrooms and a stunning family bathroom, complete with a four piece suite. Externally the property offers front and rear gardens with the additional benefit of a driveway. The property is double glazed and has a gas fired central heating. All viewings are strictly by

Council Tax Band C

Jenkinson Estates.

Estates Charge - £200.00p/a (Approx.)

appointment via the Sole Agent

Offering Two Double Bedrooms
Stunning Country Views









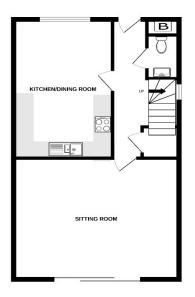


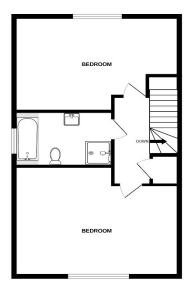






GROUND FLOOR 1ST FLOOR



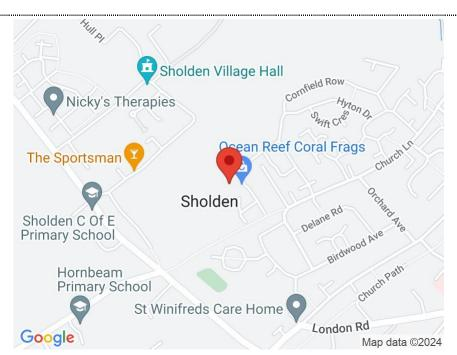


White every attempt has been made to ensure the accuracy of the floorpies contained here, measureme of doors, windows, rooms and any other items are apprenented and no expensibility to taken for any on omission or mis-statement. This plan is for illustrative purposes only and should be used as such by any prospective purchaser. The services, systems and appliances shown have not been tested and no gueran as to their operability or efficiency can be given.

Jenkinson Estates 4 West Street, Deal, Kent, CT14 6AE

01304 373 984 info@jenkinsonestates.co.uk www.jenkinsonestates.co.uk

Important Notice - These particulars have been prepared in good faith and they are not intended to constitute part of an offer or contract. We have not performed a structural survey on this property and the services, appliances and specific fittings have not been tested. All photographs, measurements, floor plans and distances referred to are given as a guide and should not be relied upon.



Accommodation

Entrance Via;

Hallway

Kitchen / Dining Room

16'10" x 13'4" (5.13m x 4.06m)

Sitting Room

16'9" x 8'11" (5.11m x 2.72m)

Ground Floor W.C.

First Floor Landing

**Bedroom One** 

16'10" x 11'7" (5.13m x 3.53m)

**Bedroom Two** 

16'11" x 10'8" (5.16m x 3.25m)

Family Bathroom

8'8" x 7'4" (2.64m x 2.24m)

Driveway

Front and Rear Gardens



