

## Leasehold

## Energy Performance Rating = C

## First Floor Retirement Apartment Shower Room

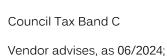
Jenkinson Estates are pleased to bring to the market this first floor retirement apartment situated in Deal Town Centre. These sought after retirement apartments come with 24hr care line and are ideal for anyone looking to retire close to all amenities. This particular apartment offers two bedrooms, a double bedroom with walk in closet and a second bedroom/presently used as a dressing room. There is a spacious sitting / dining room and kitchen. The property is completed with a shower room. There is a communal lounge, along with a launderette and guest suite facility available. There are communal gardens and parking. This property comes to market with no onward complications. All viewings are strictly through the appointed Sole Agents Jenkinson Estates.

Offering Two Bedrooms
Overlooking Queen Street

Spacious Sitting / Dining Room
No Onward Chain







Lease Length - 99 years from 1990 (65 Years remaining)

Outgoings £370.00 p.a.

Clawbacks - TBC



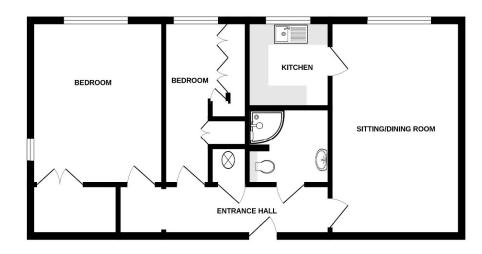








## FIRST FLOOR

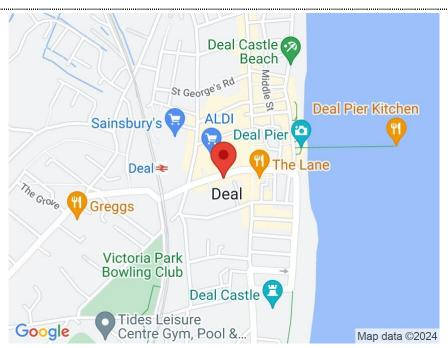


Whilst every attempt has been made to ensure the accuracy of the floorplan contained here, measurem of doors, windows, rooms and any other items are approximate and no responsibility is taken for any err omission or mis-statement. This plan is for illustrative purposes only and should be used as such by an prospective purchaset. The services, systems and appliances shown have no been tested and no guarar as to their operability or efficiency can be given. Made with Materia (2017).

Jenkinson Estates 4 West Street, Deal, Kent, CT14 6AE

01304 373 984 info@jenkinsonestates.co.uk www.jenkinsonestates.co.uk

Important Notice - These particulars have been prepared in good faith and they are not intended to constitute part of an offer or contract. We have not performed a structural survey on this property and the services, appliances and specific fittings have not been tested. All photographs, measurements, floor plans and distances referred to are given as a guide and should not be relied upon.



Accommodation

Communal Entrance Hall

**Entrance Hall** 

Sitting / Dining Room 16'6" x 10'8" (5.03m x 3.25m)

Kitchen

6'9" x 6'9" (2.06m x 2.06m)

Bedroom One 12'7" x 8'4" (3.84m x 2.54m) Bedroom Two / Dressing Room

9'2" x 6'9" into Wardrobe (2.79m x 2.06m)

**Shower Room** 

6'9" x 5'1" (2.06m x 1.55m)

Communal Gardens

Residents Parking



