

11 Mora Road, Cricklewood, NW2 6SD

Must be seen £789,950

6 Bed

2 Bath

**MAPESBURY** 

## Must be seen £789,950

### Freehold

- Victorian Terraced House
- 6 Bed HMO Investment
- Annual Rental Income £60,000
- Scope to Extend STPP
- Bay Windows (Double Glazed)
- Gas Central Heating

• High Ceilings

• Large Outbuilding (multiple uses)

- Bus Links | Thameslink
- Close to Schools

• EPC Rating D

• Council Tax: E

#### Description

An impressive 6 Bedroom HMO Investment in Cricklewood's Mora Road, the property is currently let and producing a yearly rental income of £60,000. Further benefits from extending into the loft and uplifting the annual rental return subject to planning permission (stpp).

The property is presented over two floors and comprises of Six Rooms, 2 Fully Fitted Kitchen, 2 fully tiled bathroom with separate downstairs WC as well as direct access to a Private Rear Patio Garden with interestingly large Garden Outbuilding with significant potential for multiple uses stpp.

Alternatively the property has potential to be transformed into a superb Victorian family home and is conveniently located within walking distance to the local amenities of Cricklewood Broadway with excellent connectivity via Jubilee Line and Thameslink.

Local Authority: Brent Council

Council Tax: Band-E


All viewings strictly via prior appointment with Mapesbury









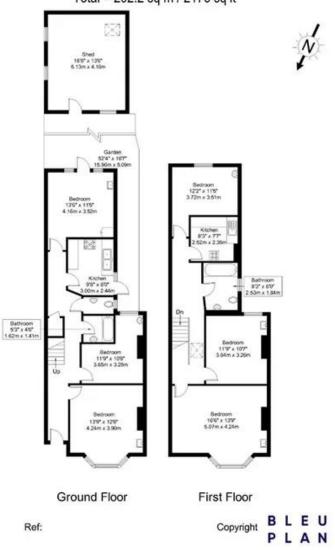






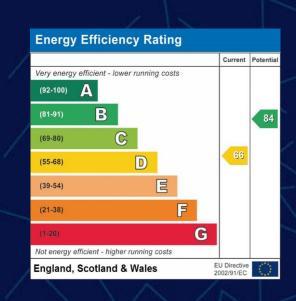
## Mora Road, NW2 6SD

Approx Gross Internal Area = 131.1 sq m / 1411 sq ft Shed = 21.3 sq m / 229 sq ft Garden = 49.8 sq m / 536 sq ft Total = 202.2 sq m / 2176 sq ft



The Floor plan is not to scale and measurements and areas shown are approximate and therefore should be used for illustrative purposes only. The plan has been prepared in accordance with the RICS code of Measuring Practice and whilst we have confidence in the information produced it must not be relied on. Maximum lengths and widths are represented on the floor plan. If there is any aspect of particular importance, you should carry out or commission your own inspection of the property.

Copyright @ BLEUPLAN



# **MAPESBURY**

Mapesbury House 84 Walm Lane Willesden London NW2 4QY

020 8451 8999 contact@mapesbury.co.uk

mapesburyproperty.co.uk