

31 Harvest Close Lindfield, West Sussex, RH16 2LW



31 Harvest Close

Lindfield, West Sussex, RH16 2LW

Asking Price £310,000 - Freehold

This attractive 2 double bedroom semi-detached bungalow forms part of an exclusive retirement development within the heart of Lindfield. The bungalow features a 15ft living room, fitted kitchen and bathroom, together with gas fired central heating and replacement double glazing throughout. The property further benefits from a private patio area, delightfully maintained communal grounds and a garage located in a nearby block. Harvest Close has the additional benefit of a full external maintenance programme, a resident manager and a 24 hour emergency call system.

Situated in this quiet cul-de-sac just a short walk of Lindfield's picturesque and historic High Street offering a good range of traditional shops, post office, churches, inns and a modern medical centre together with a regular bus service into Haywards Heath and further afield. Haywards Heath is about 1.5 miles distant offering a wider range of shops, modern Waitrose store, several restaurants and a main line station.









Covered Entrance Porch Outside light point. Built-in store & meter cupboard. Double glazed replacement front door to:

Hall Built-in airing cupboard housing gas-fired combination boiler with slatted shelving. Built-in coats/storage cupboard. Hatch to roof space. Emergency call intercom system.

Living Room 15'2" x 13'3" (4.62m x 4.04m) Attractive marble and classical style wood fireplace surround, fitted electric fire and adjacent gas point. Telephone and TV aerial points. Radiator. Double glazed sliding door to patio and communal gardens.

Kitchen 10'1" x 9'6" (3.07m x 2.90m) Fitted with a range of timber fronted units comprising inset stainless steel sink, adjoining work surfaces with cupboards, drawers and plumbing for washing machine and slimline dishwasher below. Fitted 4 ring gas hob with extractor hood over. Range of wall cupboards. Built-in electric oven. Space for upright fridge freezer. Tall storage cupboard. Double glazed replacement window. Radiator. Part tiled walls.

Bedroom 1 14'9" x 11'2" (4.50m x 3.40m) 2 built-in double wardrobes with bi-fold panelled doors. Telephone point and TV aerial point. Radiator. Double glazed replacement window. Emergency call point.

Bedroom 2 10'5" x 9'9" (3.18m x 2.97m) Double aspect with 2 double glazed replacement windows. Radiator.

Bathroom Suite comprising panelled bath, pedestal wash hand basin and low level wc. Radiator. Wall light point. Part tiled walls. Double glazed replacement window. Emergency call point.

Outside


Garage In a nearby block, with electrically operated door.


Private Patio With small timber garden store. Opening onto:

Communal Gardens Attractively maintained being mainly well kept lawns with established shrub beds and borders, seating areas and outside lighting.

Outgoings

Service Charge Current figure, to be advised. Includes buildings insurance, external maintenance, upkeep of the gardens and the services of a resident manager and emergency call centre.

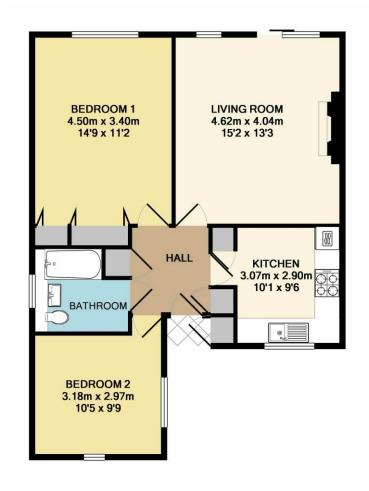














TOTAL APPROX. FLOOR AREA 63.4 SQ.M. (682 SQ.FT.)

Whilst every attempt has been made to ensure the securacy of the floor plan, measurements of doors, windows and rooms are approximate and not responsibility is taken for any error, commission or mis-statement. This plan is for illustrative purposes only and should be used as such by any



42 High Street Lindfield West Sussex, RH16 2HL 01444 484564 lindfield@markrevill.com



PROPERTY MISDESCRIPTIONS ACT 1991 - Although every care has been taken in

the production of these sales particulars prospective purchasers should note:
1. All measurements are approximate. 2. Services to the property, appliances,